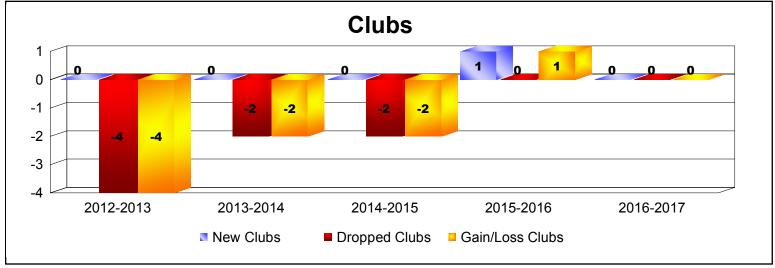
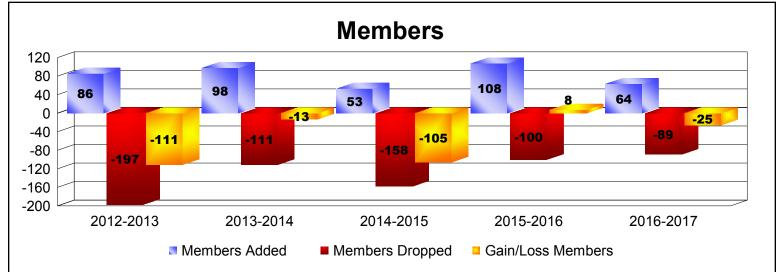
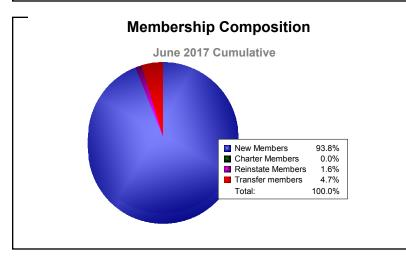
District 1 G

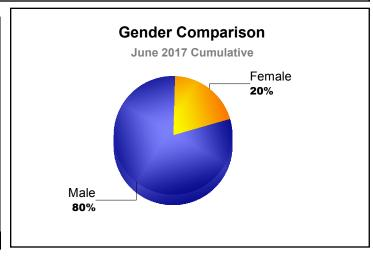
As of June 2017 Cumulative

Year	New Clubs	Dropped Clubs	Gain/ Loss Clubs	New Members	Charter Members	Reinstate Members	Transfer Members	Total Member Added	Total Members Dropped	Gain/ Loss Members
2012-2013	0	-4	-4	75	0	4	7	86	-197	-111
2013-2014	0	-2	-2	80	0	16	2	98	-111	-13
2014-2015	0	-2	-2	46	0	7	0	53	-158	-105
2015-2016	1	0	1	76	28	1	3	108	-100	8
2016-2017	0	0	0	60	0	1	3	64	-89	-25
Average	0	-2	-1	67	6	6	3	82	-131	-49









MBR0065 Page 1 of 1 7/21/2017 12:47:59PM